

student achievement PREVIEW ONLY

SIGN UP PARTICIPANTS ABOUT RESOURCES SUPPORTERS

Administrative Login

The Student Achievement Measure is supported by six sponsoring associations, working together to provide a more comprehensive and accurate picture of student progress and completion as students move across institutions and state boundaries.

University of Baltimore

The University of Baltimore is the public undergraduate, graduate and professional University located in the heart of the state's largest city. UB's schools and colleges provide real-world education in business, law, public affairs and the applied arts and sciences.



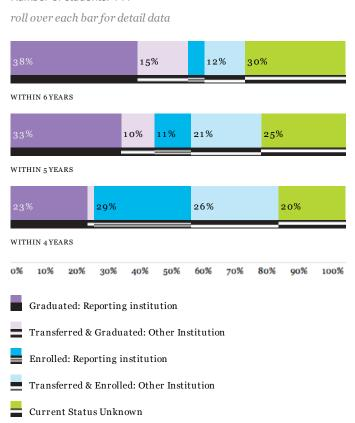
Website: www.ubalt.edu

Email:

Bachelor's Seeking Model

First-time, Full-time Students Starting Fall 2007

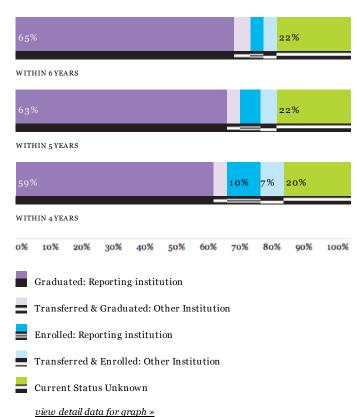
Number of students: 141



Full-time, Transfer Students Starting Fall 2007

Number of students: 393

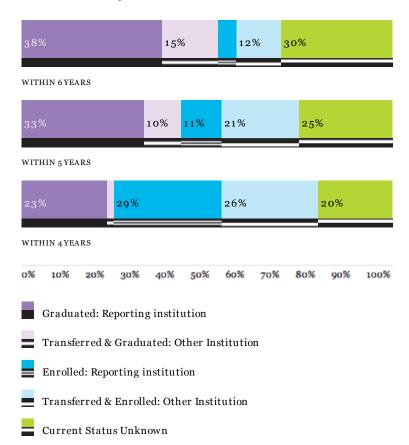
roll over each bar for detail data



view detail data for graph »

Number of students: 141

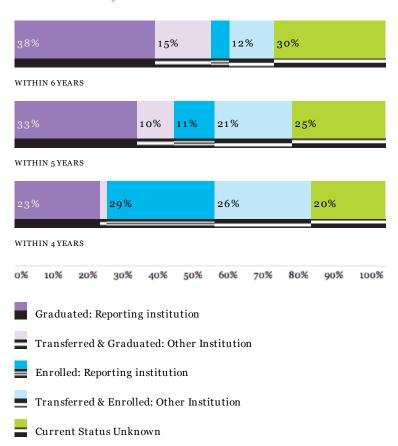
 $roll\,over\,each\,barfor\,detail\,data$



view detail data for araph »

lor's degree from University of Baltimore ate degree from University of Baltimore Graduated from University of more lor's degree from another institution ate degree from another institution	2007-08 0% 0% 0% 0%	2008-09 0% 0% 0% 0%	2009-10 1% 0% 1%	YEARS 2010-11 23% 0% 23%	YEARS 2011-12 33% 0% 33%	YEARS 2012-13 38% 0% 38%
ate degree from University of Baltimore Graduated from University of more lor's degree from another institution ate degree from another institution	0% 0%	0% 0%	0% 1%	23% 0% 23%	33%	38% 0% 38%
ate degree from University of Baltimore Graduated from University of more lor's degree from another institution ate degree from another institution	0%	0%	1%	0% 23%	0%	0% 38%
lor's degree from another institution ate degree from another institution	0%	0%	0%			
ate degree from another institution				2%	9%	10%
	0%	0%	0.4			13/0
Considerated forces on other in attention			1 %	0%	1%	2%
Graduated from another institution	0%	ο%	1%	2%	10%	15%
lled at University of Baltimore	100%	72%	58%	29%	11%	5%
ed at another 4-year institution	0%	6%	16%	18%	10%	6%
ed at another 2-year institution	0%	13%	9%	7%	11%	6%
Transferred and enrolled other institution	0%	19%	25%	26%	21%	12%
	ed at another 4-y ear institution ed at another 2-y ear institution Transferred and enrolled	ed at another 4-year institution 0% ed at another 2-year institution 0% Transferred and enrolled	ed at another 4-year institution 0% 6% ed at another 2-year institution 0% 13% Transferred and enrolled 0% 10%	ed at another 4-year institution 0% 6% 16% ed at another 2-year institution 0% 13% 9% Transferred and enrolled 0% 10% 25%	ed at another 4-year institution o% 6% 16% 18% ed at another 2-year institution o% 13% 9% 7% Transferred and enrolled o% 10% 25% 26%	ed at another 4-year institution

 $roll\ over\ each\ barfor\ detail\ data$



view detail data for graph »

Number of students: 393

roll over each bar for detail data

	TCOMES FOR STUDENT STARTING AT	2007-08	2008-09	2009-10	WITHIN 4 YEARS	WITHIN 5 YEARS	WITHIN (
					2010-11	2011-12	2012-13
	Bachelor's degree from University of Baltimore	1%	24%	52%	59%	63%	65%
+	Associate degree from University of Baltimore	0%	0%	0%	0%	0%	0%
=	Total Graduated from University of Baltimore	1%	24%	52%	59%	63%	65%
	I						
	Roch alon's dogree from another institution	0.0/	1 0/	1 0/	0.0/	0.0/	4.0/
	Bachelor's degree from another institution	0%	1%	1%	3%	3%	4%
-	Associate degree from another institution	2%	1%	1%	1%	1%	1%
	0		-	-	-	-	-
_	Associate degree from another institution	2%	1%	1%	1%	1%	1%
_	Associate degree from another institution Total Graduated from another institution Enrolled at University of Baltimore	2% 2% 2%	1% 2% 56%	1% 2% 22%	1% 4%	1% 4%	1% 5%
_	Associate degree from another institution Total Graduated from another institution	2% 2%	1% 2%	1% 2%	1% 4%	1% 4%	1% 5%
+ =	Associate degree from another institution Total Graduated from another institution Enrolled at University of Baltimore	2% 2% 2%	1% 2% 56%	1% 2% 22%	1% 4%	1% 4%	

Current Status Unknown	2%	13%	15%	20%	22%	22%
------------------------	----	-----	-----	-----	-----	-----